

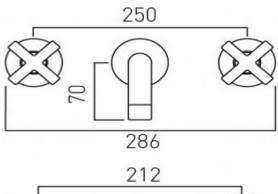
## it's a personal experience

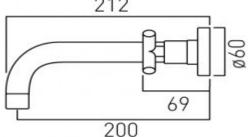
taps | showering | accessories

technical sheet product code: ELW-109L-C/P



## technical drawing:





description: 3 hole basin mixer with 200mm spout

wall mounted

with water flow straightener with water flow aerator

ceramic cartridge ELE-VALVE/CD-1/2 (HT & CL)  $2 \times 1/2$ " x 1/2" male x 90mm straight connections 1/2" x 1/2" x 1/2" female x 50mm T-piece

connection

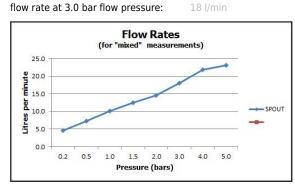
min-max wall mount 40-50mm

finishes: chrome

recommended flow regulator product code: FR-100/5-PLA

minimum operating pressure: 0.2 bar LP

12 year guarantee



'mixed measurements' refers to equal hot and cold water supply flow rate for unregulated flow unless flow regulator fitted as standard